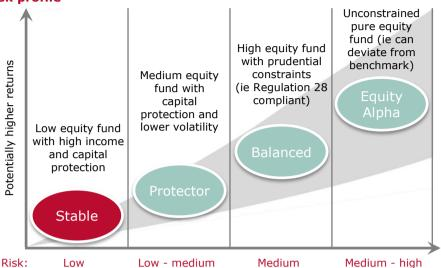
Kagiso Stable Fund January 2020

Date of issue: 14 February 2020



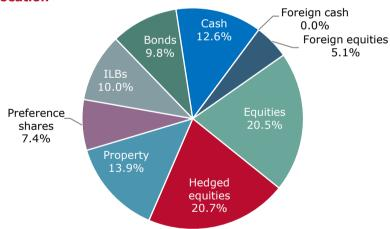






This fund is Regulation 28 compliant and can invest in a wide variety of domestic and international asset classes (such as equities, listed property, conventional bonds, inflation-linked bonds and cash). As the fund aims to maximise returns, it will have a strong bias towards equities - typically the asset class with the highest expected longterm returns. The fund is positioned in our team's best ideas - which emanate from our bottom-up research process - and is actively managed to maximise long-term returns without assuming excess risk of loss.

Asset allocation



Top 10 equity holdings*

| Northam Platinum | 3.1% | Datatec | 1.7% |
|-------------------------|------|---------|-------|
| Royal Bafokeng Platinum | 2.2% | Naspers | 1.7% |
| Quilter plc | 2.0% | Metair | 1.6% |
| AECI | 2.0% | Libstar | 1.5% |
| Omnia | 1.9% | Aspen | 1.5% |
| | | Total | 19.2% |

^{*} Top holdings comprise domestic and global equities

- TER (total expense ratio) = % of average NAV of portfolio incurred as charges, levies and fees in the management of the portfolio for the rolling three-year period to 31 December 2019. A higher TER does not necessarily imply a poor return, nor does a low TER imply a good return. The current TER may not necessarily be an accurate indication of future TERs.
- TC (transaction costs) are unavoidable costs incurred in administering the financial products offered by Kagiso Collective Investments and impact financial product returns. It should not be considered in isolation as returns may be impacted by many other factors over time including market returns, the type of financial product, the investment decisions of the investment manager and the TER. This is also calculated on the rolling three-year period to 31 December 2019.



Portfolio Manager Gavin Wood BBusSc, FFA, CFA

Fund objective

To provide total returns that are in excess of inflation over the medium term. It seeks to provide a high level of capital stability and to minimise loss over any one-year period, within the constraints of the statutory investment restrictions for retirement funds.

This fund is suitable for

investors who are risk averse and require a high degree of capital stability, while requiring a reasonable income and some capital growth. A typical investor would be retired or nearing retirement and seeking to preserve capital over any one-year period.

Invest with us

Contact your financial adviser or

Visit our website www.kagisoam.com

Call Client Service

0800 864 418

clientservice@kagisoam.com

088 021 671 3112

Fees and charges

(excl VAT)

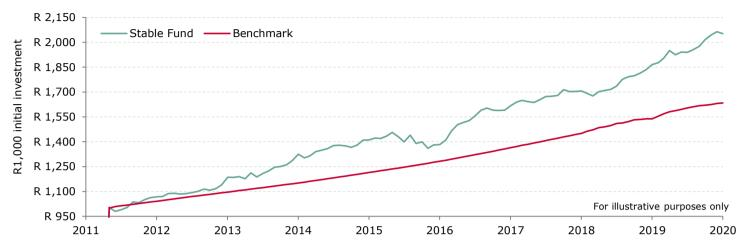
Initial fee 0.00% Financial adviser fee max 3.00% max 1.00% pa Ongoing advice fee 1.25% pa Management fee

TER1 1.51% TC^2 0.44%

Kagiso Stable Fund January 2020



Performance¹



| Annualised performance | Fund | Benchmark ² | Outperformance | Highest# | Lowest# | Risk statistics | Fund | Benchmark ² |
|------------------------|------|------------------------|----------------|----------|---------|----------------------|-------|------------------------|
| 1 year | 9.9% | 6.2% | 3.7% | 2.5% | -1.3% | Annualised deviation | 4.6% | 0.5% |
| 3 years | 8.2% | 6.1% | 2.1% | 2.5% | -1.3% | Sharpe ratio* | 0.5 | n/a |
| 5 years | 7.8% | 6.1% | 1.7% | 3.8% | -3.5% | Maximum gain# | 17.8% | 53.9% |
| Since inception | 8.5% | 5.7% | 2.8% | 4.0% | -3.5% | Maximum drawdown# | -6.6% | n/a |
| | | | | | | % positive months | 75.2% | n/a |

#Highest and lowest monthly fund performance during specified period

Consecutive months of change in the same direction

Fund size R510.70 million NAV 164.03 cpu

Benchmark Total return of CPI + 2% pa

Income distributions

31 December 2019 3.04 cpu 30 June 2019 3.05 cpu

ASISA category
Launch date

South African - Multi Asset - Low Equity

3 May 2011

Investment minimum

Lump sum R5,000 Debit order R500 pm

Trustee

Melinda Mostert

Portfolio Manager

Head: Standard Bank Trustee Services melinda.mostert@standardbank.co.za

Gavin Wood - Gavin is a founder of Kagiso Asset Management (2001) and has headed up the investment team since inception. He also serves as Executive Director. Previously he was an investment analyst with Coronation Fund Managers.

Fund registration no (ISIN)

ZAE000155008

Pricing: All funds are valued and priced at 15:00 each business day and at 17:00 on the last business day of the month. Forward pricing is used. The deadline for receiving instructions is 14:00 each business day to ensure same day value. Prices are published daily on our website.

The Kagiso unit trust fund range is offered by Kagiso Collective Investments Limited (RF) (Kagiso), registration number 2010/009289/06. Kagiso is a subsidiary of Kagiso Asset Management (Pty) Limited [a licensed financial services provider (FSP No. 784)], the investment manager of the unit trust funds. Kagiso is a member of the Association for Savings and Investment SA (ASISA) and is a registered management company in terms of the Collective Investment Schemes Control Act, No 45 of 2002.

Unit trusts are generally medium to long-term investments. The value of units will fluctuate and past performance should not be used as a guide for future performance. Kagiso does not provide any guarantee either with respect to the capital or the return of the portfolio(s). Foreign securities may be included in the portfolio(s) and may result in potential constraints on liquidity and the repatriation of funds. In addition, macroeconomic, political, foreign exchange, tax and settlement risks may apply. However, our robust investment process takes these factors into account. Unit trusts are traded at ruling prices and can engage in scrip lending and borrowing. Exchange rate movements, where applicable, may affect the value of underlying investments. Different classes of units may apply and are subject to different fees and charges. A schedule of the maximum fees, charges and commissions is available upon request. Commission and incentives may be paid, and if so, would be included in the overall costs. Kagiso has the right to close the portfolio to new investors in order to manage it more effectively in accordance with its mandate. Additional information is available free of charge on our website or from Client Service.

^{*} The Sharpe ratio is used to measure how well the return of an asset compensates the investor for the risk taken. The higher the Sharpe ratio the better the Fund's historical risk-adjusted performance has been. This is calculated by taking the difference between the Fund's annualised return and the risk-free (cash) rate, divided by the standard deviation of the Fund's returns.

¹ Performance is quoted from Morningstar as at month-end for a lump sum investment using Class A Net Asset Value (NAV) prices with income distributions reinvested (income is reinvested on the reinvestment date). NAV refers to the value of the fund's assets less the value of its liabilities, divided by the number of units in issue. Performance figures are quoted after the deduction of all costs incurred within the fund. Individual investor performance may differ as a result of initial fees, the actual investment date, the date of reinvestment and dividend withholding tax. All performances are annualised (ie the average annual return over the given time period). Actual annual figures are available on request from Client Service.